

MUTUAL FUNDS # FIXED INCOME # WEALTH MANAGEMENT #



- Your Asset Manager of Choice.



2

# March 2022 Market & Economic Review



### MACROECONOMIC OVERVIEW

**Gross Domestic Product (GDP):** Nigeria's GDP grew by 3.98% and 3.40% in fourth quarter and full year of 2021 respectively, driven by notable growth in non-oil sector.

**INFLATION:** Nigeria's inflation increased by 10 bps to 15.70% in February 2022 (January 2022: 15.60%). The rise in the headline index in February 2022 could be attributed to the fuel scarcity at the domestic level and general increase in prices of commodities across the globe during the period.

**CRUDE OIL:** The average price of Brent crude oil increased by 19.51% to \$112.46 per barrel in March 2022 (February 2022: \$94.10), driven by the limited supply as buyers continued to ignore barrels from Russia due to its invasion of Ukraine.

**OUTLOOK:** With the continuous interventions of monetary and fiscal authority in the economy, **GDP** will maintain positive trend in Q1'22. There may be a further increase in the inflation rate in March due to the higher cost of inputs and insecurities in the food producing states in the country. The price of **crude oil** may go higher in April as a result of the disruption to energy flows caused by the Russian-Ukrainian war.



### EQUITIES MARKET OVERVIEW

Bears sustained dominance in March as the NGX All-Share Index and Market Capitalization declined by 0.91% and 0.91% to 46,965.48 and  $\pm 25.31$  trillion respectively. The three top gainers during the month are PZ (+50.71%), PRESCO (+27.88%) and MEYER (+20%). The Year-to-Date (YtD) and the Quarter-to-Date (QtD) returns stood at +9.95% and +9.95% respectively.

**OUTLOOK:** We may likely see reversal of the bears in April as we expect cherry pickers to take advantage of the low-priced stocks in the Nigerian equities market.



### BOND MARKET OVERVIEW

In the **secondary bond market**, the average bond yield fell by 76 bps as it closed at 8.47% in March 2022, compared to 9.24% recorded in February 2022. The result for 1-year, 2-year, 5-year and 8-year bonds traded are 4.99% (-0.46%), 7.72% (-0.62%), 10.31% (-0.89%) and 10.87% (-1.08%) respectively.

In the **primary bond market**, the average yield declined by 55 bps in March as marginal rate for longer tenure of FGN JAN 2026 and FGN JAN 2042 closed at 10.15% (Feb: 10.95%) and 12.70% (Feb: 13.00%) respectively.

**OUTLOOK:** We may likely see slight increase in yields in the bond market in April as we expect government to respond to the hike in interest rates in some other African countries.

### FOREIGN EXCHANGE MARKET OVERVIEW

On Investors and Exporters Window, naira appreciated by 1.99 in February 2022 as exchange rate closed at 1415.93 (February 2022 : 1417.92).

**OUTLOOK:** The expectation of increase in the price of crude oil in April and the decision of Nigerian government to fight oil theft and pipeline vandalism in the country may have positive effect on foreign exchange earnings. Hence, this may have positive impact on the strength of naira in the foreign exchange market in April.

### PACAM MONEY MARKET FUND

31-MARCH-2022




The Fund seeks to ensure steady stream of income and capital preservation for investors with modest risk appetite who value liquidity and security of assets. The Fund will invest in low-risk short term Money Market securities such as Government securities, Bank Placement, Commercial Papers, and others which include Promissory notes.

FUND INFORMATION		PERFORMANCE REVIEW:		Term Deposits
Fund type	Open-ended		Turner Dille	
Category	Money Market Fund	In the Treasury Bill market, the average	Treasury Bills	m Deposits
Risk profile	Low			35%
Launch date	27-Jul-16	yield declined by 55 bps in March as the		■Commercial
Fund Manager	PAC Asset Management Limited	bond market saw marginal decline in		Papers
Trustees	Greenwich Trustees Limited	yields on FGN JAN 2026 and FGN JAN		Treasury Bills
Custodian	UBA Global Investor Services	2042, closing at 10.15% (Feb: 10.95%)		Cash
Auditors	BDO Professional Services	and 12.70% (Feb: 13.00%) respectively.		2%
Management Fee	1% of NAV		Commercial	
Benchmark	91-day Nigerian Treasury Bill	<u> </u>	Papers	
Dividend Frequency	Quarterly	The Fixed Income space saw downturn	35%	
6-year Annual Growth Rate	9.81%	trends in yields during the month, as the		
Dealing Days	Monday - Friday		ASSET QUALITY (% TOTAL ASSETS)	Feb-22 Mar-22
NAV per unit (NGN)	NGN 10.00		Term Deposits	48.22 34.41
		basis politics (47 pps). The Fund Manager	Cash	2.41 2.35
INVESTMENT COMMIT	ITEE	still maintains strategic positions to	Commercial Papers	20.21 34.95
Mr. Sam Onukwue	Chairman	improve yields amidst declining trends.	Treasury Bills	29.16 28.30
Mr. Sina Alimi	Member			
Mr. Bunkaya Gana	Trustee's Representative	FUND VIELD CHART		
Mr. Bamidele Ige	Fund Manager		6 68% 6.89% <sup>7.52%</sup> 7.49%	7.14% 6.94% 6.47%
Mr Oluwaseun Olaoye	Member	<b>FUND YIELD CHART</b> 1.00% 1.13% 1.83% 2.23% 3.61% 4.30% 5.	.00% 6.01% 0.00%	
Mrs Taiwo Sonola	Custodian		$\diamond$	
		1.00% 1.13% 1.03%		
FUND RETURNS				
	Feb-22 Mar-22			
Current Yield	6.94% 6.47%	K. 18' KE 84' K' N' N'	I AUGIN SEPTIOCTIN NOVIN DECIN JA	N. 18. 8.
Inception to Date	<b>69.13</b> % 70.06%	<u>), t, h, b, h,  ),  )</u>	<u> </u>	k. W.

### PACAM FIXED INCOME FUND


31-MARCH-2022



FUND INFORMATION		FUND RETURNS	с с и л р т	•			Eurod	Drico	ainaa	Incepti	0 <b>n</b>
Fund type	Open-ended	FUND RETURNS	5 CHARI		<b>№</b> 15.00	Q-0-Q	rund	FIICE	since	meepu	
Category	Fixed Income Fund	10.00% Month-on-Month	-Year-to-date		₩13.00						
Risk profile	Moderate				<b>№</b> 13.00				Λ		
Launch date	27-Jul-16	5.00%			₩12.00						
Fund Manager	PAC Asset Management Limited	0.00%		• •	<b>№</b> 11.00					Y	
Trustees	Greenwich Trustees Limited		22 22	~~~~~~~~~~~~~~~~~~~~~~~~~~~~~~~~~~~~~~	₩10.00						
Custodian	UBA Global Investor Services	-5.00% White Stranger of Stranger	ECT AT EB	22 NBR 22		Price Q4	Q4 Q4	Q2 04	Q2 04	Q2 Q4	Q2 Q4
Auditor	BDO Professional Services			2.		80 C					
Management Fee	1% of NAV	-10.00%				Openii					
Benchmark	5-year Nigerian Sovereign Bond	-15.00%				Ol					
Dividend Frequency	Annual					2016	2017	2018	2019	2020	2021 202
5-Year Annual Growth Rate	7.47%	ASSET QUALITY (% TOTAL ASSETS)	Feb-22	Mar-22	DED						
Dealing Days	Monday - Friday	Rooll Quality (# 101AL Roollo)	100 22		PER	FURM	ANC		<b>/IEW:</b>		
NAV per unit (NGN)	NGN 11.77	Bonds	83.92	83.92		_					
											verage
		Cash	4.42	4.42	yield	d decl	ined b	oy 55 I	bps in	March	as the
INVESTMENT COMMITTEE			11.66	11.66	bond	d ma	rket	saw	margir	hal ra	te for

Mr. Sam Onukwue	Chairman
Mr. Sina Alimi	Member
Mr. Bunkaya Gana	Trustee's Representative
Mr. Bamidele Ige	Fund Manager
Mr. Oluwaseun Olaoye	Member
Mrs Taiwo Sonola	Custodian

FUND RETURNS	Feb-22	Mar-22
Month-on-Month	0.63%	1.40%
Year-to-date	3.83%	5.28%
Inception-to-date	51.52%	53.14%



erage is the for bond market saw marginal rate longer tenure of FGN JAN 2026 and FGN JAN 2042 closed at 10.15% (Feb: 10.95%) and 12.70% (Feb: 13.00%) respectively.

PAC Asset Management

The Fund saw an increase in NAV price due to declining yield trends in the month under review. Fund Manager expects to take advantage of this cycle to consolidate positions.

### PACAM BALANCED FUND

31-MARCH-2022



The primary objective of PACAM Balanced Fund is to achieve long-term capital appreciation, capital preservation as well as providing a stable stream of income to investors by investing the Fund's assets across a mix of investment-grade fixed income instruments, Money Market Instruments & Real Estate Assets and high-quality listed equities on the NSE.

FUND INFORMATION		
Fund type	Open-ended	]
Category	Balanced Fund	10.00%
Risk profile	Moderate	10.0070
Launch date	15-May-15	5.00%
Fund Manager	PAC Asset Management Limited	0.00%
Trustees	FBN Trustees Limited	
Custodian	UBA Global Investor Services	-5.00%
Auditors	BDO Professional Services	-10.00%
Management Fee	1% of NAV	
	Composite index comprising of NSE ASI, 5-	-15.00%
Benchmark	Year Nigerian Sovereign Bond, 1-Year	-20.00%
	Nigerian Treasury Bill	
Dividend Frequency	Annual	-25.00%
1 2		ASSET
6-Year Annual Growth Rate		Bonds
Dealing Days	Monday - Friday	Cash
NAV per unit (NGN)	NGN 1.57	Equities

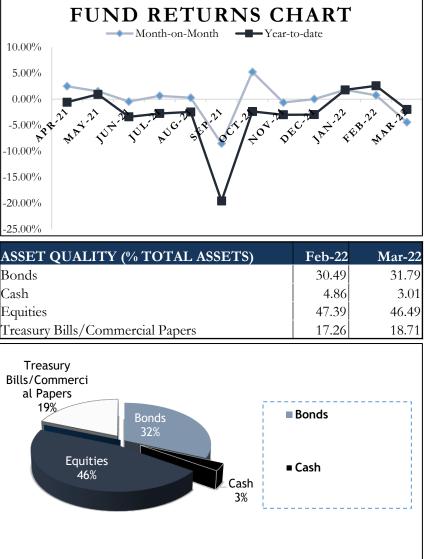
#### INVESTMENT COMMITTEE

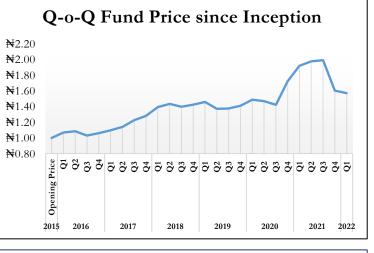
Inception-to-date

Mr. Sam Onukwue	Chairman		
Mr. Sina Alimi	Member		
Mr. Bunkaya Gana	Trustee's Representativ	e	
Mr. Bamidele Ige	Fund Manager		
Mr. Oluwaseun Olaoye	Member		
Mrs Taiwo Sonola	Custodian		
FUND RETURNS		Feb-22	Mar-22
Month-on-Month		1.80%	0.76%
Year-to-date		1.80%	2.58%

115.38%

116.66%





#### **PERFORMANCE REVIEW:**

Bears sustained dominance in March as the NGX All-Share Index and Market Capitalization declined by 0.91% to 46,965.48.

The fund witnessed a slight decrease in NAV due to price volatility in the Stock market as investors took profit and marked down for dividend payments. The fund manager will continue to carry out tactical allocation measures to ensure a fully optimized portfolio.

### PACAM EQUITY FUND

31-MARCH-2022



The primary objective of PACAM Equity Fund is to achieve long-term capital appreciation by investing in high quality listed equities across sectors on the Nigerian Stock Exchange (NGX) as well as Fixed income instruments, with more concentration on equity instruments.

JUND	INFORMATION

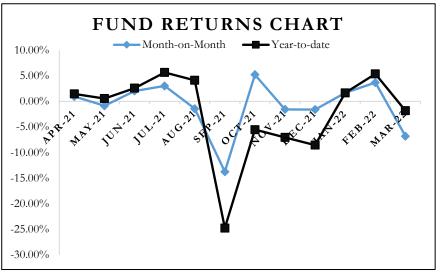
Fund type	Open-ended
Category	Equity Fund
Risk profile	High
Launch date	20-May-19
Fund Manager	PAC Asset Management Limited
Trustees	FCMB Trustees Limited
Custodian	UBA Global Investor Services
Auditor	BDO Professional Services
Management Fee	1% of NAV
Benchmark	NSE All Share Index
Dividend Frequency	Annual
Compounded Annual Growth Rate	18.06%
Dealing Days	Monday – Friday
NAV per unit (NGN)	NGN

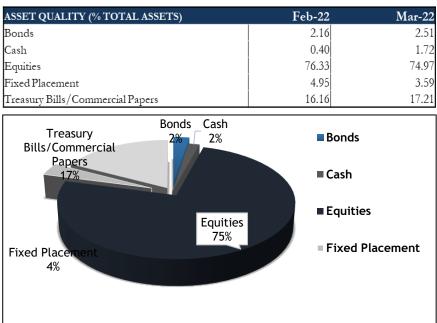
#### INVESTMENT COMMITTEE

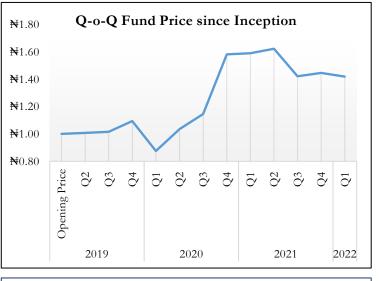
Mr. Sam Onukwue	Chairman
Mr. Sina Alimi	Member
Mr. Bunkaya Gana	Trustee's Representative
Mr. Bamidele Ige	Fund Manager
Mr Oluwaseun Olaoye	Member
Mrs Taiwo Sonola	Custodian

FUND RETURNS	Feb-22	Mar-22
Month-on-Month	3.65%	-6.82%
Year-to-date	5.36%	-1.83%
Inception-to-date	75.23%	64.84%

1.42







#### **PERFORMANCE REVIEW:**

Bears sustained dominance in March as the NGX All-Share Index and Market Capitalization declined by 0.91% to 46,965.48.

The fund witnessed some decrease in NAV due to price volatility in the Stock market as investors took profit as stocks were marked-down for dividend payments. The fund manager will continue to carry out tactical allocation measures to ensure a fully optimized portfolio.

### PACAM EUROBOND FUND

31-MARCH-2022



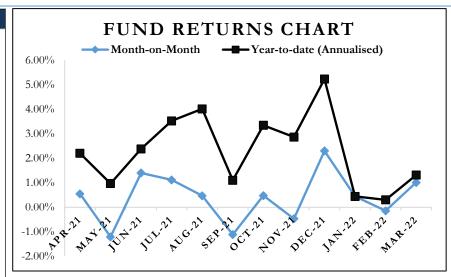
The objective of the Fund is to generate a steady return on capital and assured liquidity for all classes of investors. The Fund's investments will mostly be in dollar-denominated long tenured debt instruments of the FGN, States and highly rated corporate institutions. The Fund may also invest its assets in dollar-denominated money market securities.


	INFORMATION	
UIND	INTUNIATION	

Fund type	Open-ended
Category	Dollar Denominated Bond Fund
Risk profile	Moderate
Launch date	20-May-19
Fund Manager Trustees	PAC Asset Management Limited FCMB Trustees Limited
Custodian	UBA Global Investor Services
Auditor	BDO Professional Services
Management Fee	1% of NAV
Benchmark	5-Year Nigerian sovereign Eurobond
Dividend Frequency	Annual
Compounded Annual Growth Rate	<sup>1</sup> 5.71%
Dealing Days	Monday – Friday
NAV per unit (USD)	\$ 116.79
INVESTMENT COMMITT	EE
Mr. Sam Onukwue	Chairman
Mr. Sina Alimi I	Member
Mr. Bunkaya Gana	Trustee's Representative
Mr. Bamidele Ige I	Fund Manager

0	0
Mr Oluwaseun Olaoye	Member
Mrs Taiwo Sonola	Custodian

FUND RETURNS	Feb-22	Mar-22
Month-on-Month	-0.14%	1.01%
Year-to-date (Annualised)	0.30%	1.32%
Inception-to-date	18.54%	19.71%

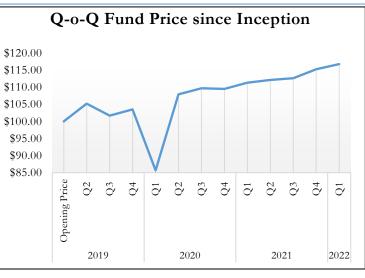






We began seeing some rebound of asset prices in the Eurobond space as which led to an improvement in fund's NAV during the month under review. In this space, we expect Policy response to Inflation in major economies to impact asset prices, presenting buying opportunities.

The Fund manager will continue to monitor the Eurobond space. The fund still presents tactical opportunities for entry, a hedge against inflation and devaluation of the local currency.



### M-O-M Fund NAV performance

Fund Prices:	28 Feb 2022	31 Mar 2022	% Change
PACAM Balanced Fund	<b>№</b> 1.64	<b>№</b> 1.57	-4.27%
PACAM Fixed Income Fund	<b>№</b> 11.60	<b>№</b> 11.77	1.40%
PACAM Money Market Fund	<b>№</b> 10.00	<b>№</b> 10.00	
PACAM Equity Fund	<b>№</b> 1.52	<b>№</b> 1.42	-6.58%
PACAM Eurobond Fund	\$115.62	\$116.79	1.01%



To invest, kindly make payment to the bank accounts detailed below:

	PACAM Money Market Fund	PACAM Fixed Income Fund	PACAM Balanced Fund	PACAM Equity Fund	PACAM Eurobond Fund
Bank	UBA PLC	UBA PLC	UBA PLC	UBA PLC	UBA PLC
Account Name	UBA PLC Nominee - Main Street Bank Trustees & Asset Mgt. PACAM Money Market Fund	UBA PLC Nominee - Main Street Bank Trustees & Asset Mgt. PACAM Fixed Income Fund	UBA PLC Nominee - Main Street Bank Trustees & Asset Mgt. PACAM Balanced Fund	UBA NOM- FCMB Trustees/PACAM Equity Fund	UBA NOM- FCMB Trustees/PACAM Eurobond Fund
Account No.	1019535675	1019535682	1019045402	1021941770	1021941866
Currency	NGN	NGN	NGN	NGN	USD
USSD Code	*402*91904308* AMOUNT#	*402*91904309*AMOUNT#	*402*91904312*AMOUNT#	*402*91904311* AMOUNT#	-

\* USSD Code is currently active for UBA and Zenith Bank account users only.



www.pacassetmanagment.com

## PAC Asset Management Limited

A PanAfrican Capital Holdings Company

Plot 8A, Elsie Femi-Pearse Street, Off Adeola Odeku Street, P.O. Box 70823, Victoria Island, Lagos, Nigeria. Tel: + 234 (1) 271 6899 Email: info@pacassetmanagement.com Website: www.pacassetmanagement.com



Your Asset Manager of Choice.