

## **Fund Manager's Report**

NIGERIA| MUTUAL FUNDS | JULY 2021

#### EQUITY | EUROBOND | BALANCED | MONEY MARKET | FIXED INCOME FUNDS

PAC Asset Management Limited 8A, Elsie Femi-Pearse Street, Victoria Island, Lagos

E: info@pacassetmanagement.com

T: +234 1 271 8632

### **Monthly Commentary & Outlook**

#### **EQUITIES MARKET**

In the month of July, the Nigerian equities market reversed the loss recorded in June, as the NGX All-Share Index and Market Capitalization appreciated by 1.69% and 1.64% to 38,547.08 and ₹20.08 trillion respectively. The improvement in the equities market in the month of July was driven by the impressive half-year earnings results released by most companies. The Year-to-Date (YtD) and the Quarter-to-Date (QtD) returns stood at -4.28% and +1.69% respectively. In August, we may likely see a bullish trend as we expect investors to react positively to H1'21 earnings results and to take advantage of the undervalued stocks in the market. However, the ability of the CBN to maintain Naira stability in the FX market will determine the interest of foreign investors in the Nigerian equities market.

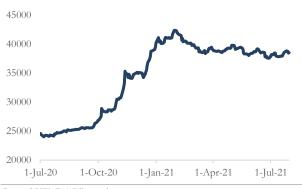
#### FIXED INCOME MARKET

In the secondary bond market, the average market yield decreased by an average of 55 bps as it closed at 10.87% in July, compared to 11.42% recorded in June. The result for the 1-year, 2-year, 3-year, 5-year and 10-year bonds traded are 8.85% (-0.69%), 10.20% (-1.28%), 10.82% (-0.40%), 11.85% (-0.75%) and 12.65% (+0.39%) respectively. Also, in the primary bond market, the yields declined across board in July as marginal rate for longer tenure of FGN FEB 2028, FGN MAR 2036 and FGN MAR 2050 fell to 12.35% (June: 12.74% - FGN MAR 2027), 13.15% (June: 13.50% FGN MAR 2035) and 13.25% (June: 13.70% - FGN MAR 2050) respectively. With the slight increase in August FGN Savings Bond, we may likely witness an improvement in the bond market in the month of August.

#### INFLATION

For the third time in 2021, inflation rate declined by 18 bps to 17.75% in the month of June (from 17.93% recoded in the month of May), mainly as result of the decline in food prices during the period. The composite food index fell by 21.83% in June, which is 45 bps lower than 22.28% recorded in the month of May 2021. Inflation rate may likely decline further in July as the country enters harvest season. However, insecurity in food producing states remains a major threat to our positive outlook.

# NSE All-Share Index 52-wk Movement



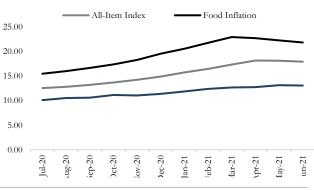
Source: NSE, PAC Research

#### FGN Bond Yield

JUNE (%)	JULY (%)	CHANGE
		(%)
9.54	8.85	-0.69
11.48	10.20	-1.28
11.22	10.82	-0.40
12.6	11.85	-0.75
12.26	12.65	+0.39
ND AUCTION	RESULTS	
JUNE	JULY	CHANGE
(%)	(%)	(%)
12.74	12.35	-0.39
13.50	13.15	-0.35
13.70	13.25	-0.45
	9.54 11.48 11.22 12.6 12.26 ND AUCTION JUNE (%) 12.74 13.50	9.54 8.85 11.48 10.20 11.22 10.82 12.6 11.85 12.26 12.65 ND AUCTION RESULTS JUNE JULY (%) (%) 12.74 12.35 13.50 13.15

Source: FMDQ, DMO, PAC Research

#### Inflation Rate - Year-on-Year (%)



Source: NBS, PAC Research

July 2021 www.pacassetmanagement.com

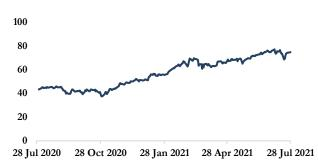
#### **OIL PRICE**

The average price of Brent crude oil declined slightly by 0.16% to \$74.29 per barrel in the month of July, when compared to the average oil price of \$73.41 per barrel recorded for the month of June 2021. In line with our projection, the cancelation of OPEC+ meeting in the beginning of July had a negative impact on the prices of Brent crude during the period. With the recent OPEC+ agreement to increase oil production by 400,000 bpd, we may likely see slight reduction in the prices of Brent crude oil.

#### FOREIGN EXCHANGE MARKET

On Investors and Exporters Window, Naira depreciated by 0.18% in the month of July as exchange rate closed at N411.44/\$ (June 2021: N410.70/\$). As a result of the recent decision of the Central Bank of Nigeria (CBN) to discontinue the sale of FX to BDC operators, Naira depreciated against USD in the parallel market as investors continue to speculate. Naira may likely appreciate in August, as we expect the CBN to react to the depreciation of Naira by increasing FX supply to the market through the Commercial Banks.

#### Crude Oil Price (\$/barrel)




Source: Bloomberg, PAC Research

#### Foreign Exchange Market

SPOT	JUNE (N)	MAY (N)	CHANGE	
USD (I&E Rate)	410.70	411.44	0.18%	
USD (Parallel Market)	500.00	515	3.00%	
GBP (Parallel Market)	718.00	712	-0.84%	
EUR (Parallel Market)	605.00	597	-1.32%	
*+Depreciation, -Appreciation			Appreciation	

Source: FMDQ Aboki FX, PAC Research

Fund Prices:	31-July-21	30-June-21	% Change
PACAM Balanced Fund	<b>№</b> 1.67	<b>№</b> 1.66	0.60%
PACAM Fixed Income Fund	<b>№</b> 11.50	<b>№</b> 11.51	-0.09%
PACAM Money Market Fund	<b>№</b> 10.00	<b>№</b> 10.00	0.00%
PACAM Equity Fund	<b>№</b> 1.67	<b>№</b> 1.62	3.09%
PACAM Eurobond Fund	\$113.40	\$112.15	1.11%



July 2021 2 www.pacassetmanagement.com

### PACAM MONEY MARKET FUND(MMF) - FUND MANAGER'S REPORT

31-Jul-21

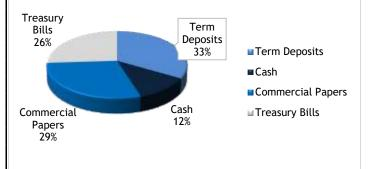
#### **INVESTMENT OBJECTIVE**

The Fund seeks to ensure steady stream of income and capital preservation for investors with modest risk appetite who value liquidity and security of assets.

The Fund invests in low-risk short term Money Market securities such as Treasury Bills, Bank Placement, Commercial Papers, and Promissory notes with tenors of 365 days or less.

FUND INFORMATION	
Fund type	Open-ended
Category	Money Market Fund
Risk profile	Low
Launch date	27-Jul-16
Fund Manager	PAC Asset Management Limited
Trustees	Greenwich Trustees Limited
Custodian	UBA Global Investor Services
Auditors	BDO Professional Services
Management Fee	1% of NAV
Benchmark	91-day Nigerian Treasury Bill
Dividend Frequency	Quarterly
6-year Annual Growth Rate	10.31%
Dealing Days	Monday - Friday
NAV per unit (NGN)	NGN 10.00

ASSET QUALITY (% TOTAL ASSETS)	Jun-21	Jul-21
Term Deposits	33.40	30.43
Cash	11.69	4.76
Commercial Papers	28.88	37.86
Treasury Bills	26.02	26.95

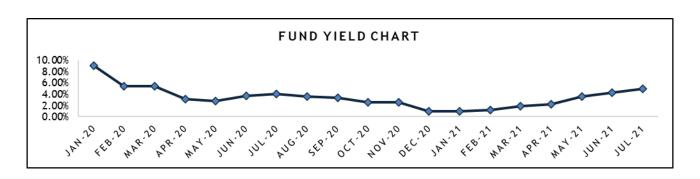


#### PERFORMANCE REVIEW

The fixed income market has seen a significant improvement in the year 2021. In the month of July, the money market fund saw yields inch up marginally as the Fund Manager took strategic positions with improved market rates.



FUND RETURNS		
	Jun-21	Jul-21
Current Yield	4.30%	5.00%
Inception to Date	62.48%	62.91%



July 2021 3 www.pacassetmanagement.com

Jun-21

88.61

0.66

10.72

Bonds

Jul-21

87.22

1.36

11.42

#### PACAM FIXED INCOME FUND \$1-Jul-21

#### INVESTMENT OBJECTIVES

The objective of the Fund is to generate a steady return on capital and assured liquidity for all classes of investors. The Fund's investments will mostly be in long tenured debt instruments of the FGN, States and highly rated corporate institutions. The Fund may also invest its assets in money market securities such as Treasury Bills, Commercial papers, Bankers Acceptances and Certificate of Deposits with rated banks in Nigeria.

Bonds

Fixed Placement

Cash

ASSET QUALITY (% TOTAL ASSETS)

ASSET ALLOCATION (% OF TOTAL ASSETS)

Other Money Market Instruments

Other Money

Market Instruments

FUND INFORMA	ΓΙΟΝ
Fund type	Open-ended
Category	Fixed Income Fund
Risk profile	Moderate
Launch date	27-Jul-16
Fund Manager	PAC Asset Management Limited
Trustees	GTL Trustees Limited
Custodian	UBA Global Investor Services
Auditors	BDO Professional Services

Management Fee 1% of NAV

Benchmark 5-year Nigerian Sovereign Bond

Dividend Frequency Annual
5-Year Annual Growth Rate 7.47%
Dealing Days Monday - Friday
NAV per unit (NGN) NGN 11.50

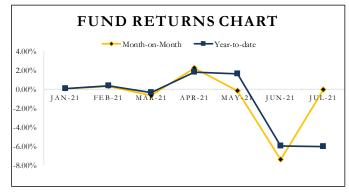
					EW

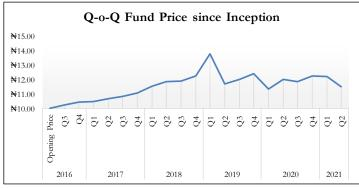
The slight reduction on NAV was due to movement in asset prices. This presents opportunity to take renewed positions in the fund.

Cash 1%	%	<b>⊔</b> Cash
		■ Fixed Placement
	Bonds 87%	Other Money Market Instruments

INVESTMENT COMMITTEE		
Mr. Sam Onukwue	Chairman	
Mr. Sina Alimi	Member	
Mr. Bunkaya Gana	Trustee's Representative	
Mr. Bamidele Ige	Member	
Mr Moses Ojo	Member	
Mrs Taiwo Sonola	Custodian	

FUND RETURNS		
	Jun-21	Jul-21
Month-on-Month	-7.47%	-0.09%
Year-to-date	-5.99%	-6.07%
Inception-to-date	46.05%	45.95%





July 2021 4 www.pacassetmanagement.com

#### PACAM BALANCED FUND (PBF) - FUND MANAGER'S REPORT

31-Jul-21

#### INVESTMENT OBJECTIVES

The primary objective of PACAM Balanced Fund is to achieve long-term capital appreciation, capital preservation as well as providing a stable stream of income to investors by investing the Fund's assets across a mix of investment-grade fixed income instruments, Money Market Instruments & Real Estate Assets and high quality listed equities on the NSE.

FUND INFORMATION	
Fund type	Open-ended
Category	Balanced Fund
Risk profile	Moderate
Launch date	15-May-15
Fund Manager	PAC Asset Management Limited
Trustees	FBN Trustees Limited
Custodian	UBA Global Investor Services
Auditors	BDO Professional Services
Management Fee	1% of NAV
	Composite index comprising of NSE
Benchmark	ASI, 5-Year Nigerian Sovereign Bond, 1
	Year Nigerian Treasury Bill
Dividend Frequency	Annual
6-Year Annual Growth Rate	13.23%
Dealing Days	Monday - Friday
NAV per unit (NGN)	NGN 1.67


#### PERFORMANCE REVIEW

The fund witnessed a slight increase in NAV. As the volatility in the Equities market continues to persist, the fund manager will continue to carry out tactical allocation measures to ensure a fully optimized portfolio.

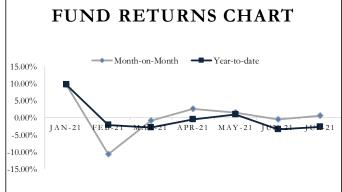
#### INVESTMENT COMMITTEE

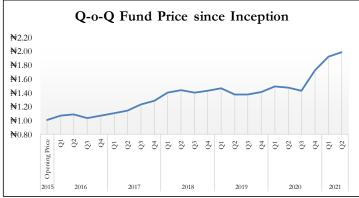
Mr. Sam Onukwue	Chairman
Mr. Sina Alimi	Member
Mr. Olufemi Okin	Trustee's Representative
Mr. Bamidele Ige	Member
Mr Moses Ojo	Member
Mrs Taiwo Sonola	Custodian

ASSET QUALITY (% TOTAL ASSETS)	Jun-21	Jul-21
Bonds	31.17	29.74
Cash	4.92	0.68
Equities	42.22	43.86
Fixed Placement	-	-
Treasury Bills/Commercial Papers	21.69	25.71



FUND RETURNS		
	Jun-21	Jul-21
Month-on-Month	-0.45%	0.64%
Year-to-date	-3.39%	-2.74%
Inception-to-date	103.84%	104.93%





July 2021 5 www.pacassetmanagement.com

#### PACAM EQUITY FUND (PEF) - FUND MANAGER'S REPORT


31-Jul-21

#### INVESTMENT OBJECTIVES

The primary objective of PACAM Equity Fund is to achieve long-term capital appreciation by investing in high quality listed equities across sectors on the Nigerian Stock Exchange (NGX) as well as Fixed income instruments, with more concentration on equity instruments.

FUND INFORMATION		
Fund type	Open-ended	
Category	Equity Fund	
Risk profile	High	
Launch date	20-May-19	
Fund Manager	PAC Asset Management Limited	
Trustees	FCMB Trustees Limited	
Custodian	UBA Global Investor Services	
Auditors	BDO Professional Services	
Management Fee	1% of NAV	
Benchmark	NSE All Share Index	
Dividend Frequency	Annual	
Compounded Annual Growth Ra	te 24.42%	
Dealing Days	Monday - Friday	
NAV per unit (NGN)	NGN	1.67

ASSET QUALITY (% TOTAL ASSETS)	Jun-21	Jul-21		
Bonds	2.63	1.74		
Cash	0.34	1.30		
Equities	72.70	74.24		
Fixed Placement	-	-		
Treasury Bills/Commercial Papers	24.33	22.72		
ASSET ALLOCATION (% OF TOTAL ASSETS)				



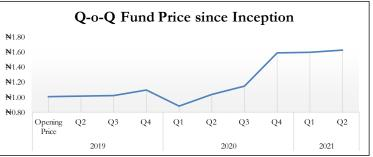
#### PERFORMANCE REVIEW

The PACAM Equity fund witnessed an increase in price of the fund and NAV. The fund manager has taken strategic and tactical positions to ensure capital appreciation by investing in blue chip stocks.

INVESTMENT COMMITTEE				
Mr. Sam Onukwue	Chairman			
Mr. Sina Alimi	Member			
Mr Osamede Fadaka	Trustee's Representative			
Mr. Bamidele Ige	Member			
Mr Moses Ojo	Member			
Mrs Taiwo Sonola	Custodian			








July 2021 6 www.pacassetmanagement.com PACAM EUROBOND FUND 31-Jul-21

#### INVESTMENT OBJECTIVES

The objective of the Fund is to generate a steady return on capital and assured liquidity for all classes of investors. The Fund's investments will mostly be in dollar-denominated long tenured debt instruments of the FGN, States and highly rated corporate institutions. The Fund may also invest its assets in dollar-denominated money market securities.

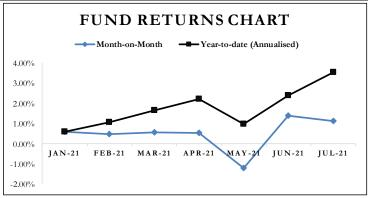
FUND INFORMATION			
Fund type	Open-ended		
Category	Dollar Denominated Bond Fund		
Risk profile	Moderate		
Launch date	20-May-19		
Fund Manager	PAC Asset Management Limited		
Trustees	FCMB Trustees Limited		
Custodian	UBA Global Investor Services		
Auditors	BDO Professional Services		
Management Fee	1% of NAV		
Benchmark	5-Year Nigerian sovereign Eurobond		
Dividend Frequency	Annual		
Compounded Annual Growth Rate	5.90%		
Dealing Days	Monday - Friday		
NAV per unit (USD)	\$	113.40	
<u> </u>			



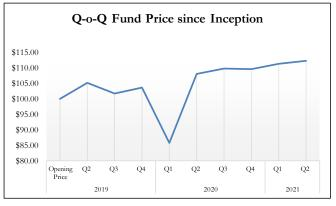
#### PERFORMANCE REVIEW

The Fund saw an increase the NAV, as the Fund manager has taken strategic positions to ensure capital preservation and growth. The fund still presents tactical opportunities.

INVESTMENT COMMIT	TEE
Mr. Sam Onukwue	Chairman
Mr. Sina Alimi	Member
Mrs Yemisi Arowolo	Trustee's Representative
Mr. Bamidele Ige	Member
Mr Moses Ojo	Member
Mrs Taiwo Sonola	Custodian



FUND RETURNS	Jun-21	Jul-21
Month-on-Month	1.40%	1.12%
Year-to-date (Annualised)	2.38%	3.53%
Inception-to-date	13.15%	14.40%



July 2021 7 www.pacassetmanagement.com

To invest, kindly make payment to the bank accounts detailed below:

	PACAM Money Market Fund	PACAM Fixed Income Fund	PACAM Balanced Fund	PACAM Equity Fund	PACAM Eurobond Fund
Bank	UBA PLC	UBA PLC	UBA PLC	UBA PLC	UBA PLC
Account Name	UBA PLC Nominee - Main Street Bank Trustees & Asset Mgt. PACAM Money Market Fund	UBA PLC Nominee - Main Street Bank Trustees & Asset Mgt. PACAM Fixed Income Fund	UBA PLC Nominee - Main Street Bank Trustees & Asset Mgt. PACAM Balanced Fund	UBA NOM- FCMB Trustees/PACAM Equity Fund	UBA NOM- FCMB Trustees/PACAM Eurobond Fund
Account No.	1019535675	1019535682	1019045402	1021941770	1021941866
Currency	NGN	NGN	NGN	NGN	USD
USSD Code	*402*91904308* AMOUNT#	*402*91904309*AMOUNT#	*402*91904312*AMOUNT#	*402*91904311* AMOUNT#	-

<sup>\*</sup> USSD Code is currently active for UBA and Zenith Bank account users only.

July 20218www.pacassetmanagement.com